


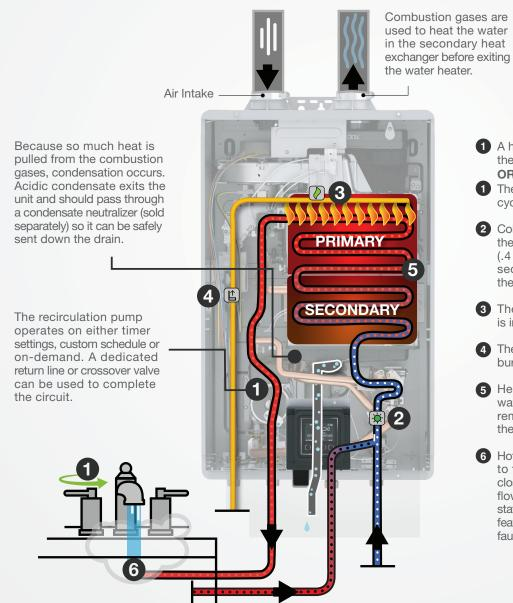


DELIVERING MORE OF WHAT YOU WANT

Now, it's easier than ever to give homeowners an advanced, continuous hot water solution with the new Rheem® IKONIC® Super High Efficiency Condensing Tankless Water Heaters. They're intelligently designed for compatibility with many applications, offer uncomplicated installations and service, and are backed by unmatched support.



HOW A RHEEM® IKONIC® CONDENSING TANKLESS GAS WATER HEATER WORKS



the water heater.

- 1 A hot water faucet is opened, which starts the water flow.
- 1 The built-in recirculation pump (SR-Series) cycles water through the water heater.
- 2 Cold water entering the unit passes through the flow sensor, which activates the ignitor (.4 GPM). The water then flows into the secondary heat exchanger, followed by the primary.
- 3 The ignitor in the unit sparks before gas is introduced.
- 4 The gas valve opens and sends gas to the burners to heat the water.
- 6 Heat from the flame is transferred to the water in the primary heat exchanger. Any remaining heat is transferred to water in the secondary heat exchanger.
- 6 Hot water exits the water heater and travels to the open faucet. Once the faucet is closed, the flow sensor stops detecting the flow and the water heater goes to a ready state. Our exclusive Hot Start Programming feature will minimize cold water bursts if the faucet is opened again within 5 minutes.

EASY TO SELL. FLEXIBLE INSTALL. FASTER SERVICE.



Faster Servicing

Disassemble with a single Phillips screwdriver for faster servicing



Maintenance Notice Setting

Get service reminders to maintain optimal performance—customizable alert is based on water quality and maintenance frequency (set at 500, 750 or 1.000 hours)



Reduced Callbacks

Integrated full text display means no more DIP switches to adjust and confidence that the unit is up and running before you leave

Built-in Recirculation Pump (SR-Series)

Helps save up to 12,000 gallons of water from being wasted down the drain annually

that's over **\$1,000** in water costs over 15 years²

SMALL IN SIZE. **BIG ON** PERFORMANCE.

Super High Efficiency

Rheem's most efficient gas water heater - 0.96 UEF1


High-Altitude Compliant

Up to 10,200 feet3

Exclusive Hot Start Programming™

No need for a buffer tank! Eliminates cold water bursts for continuous hot water even in stop and start situations.





More Reliable Temperatures

Best-in-Class Turn Down Ratio (TDR)¹ means Rheem[®] IKONIC[®] can achieve tighter control over temperature output even during lower demand.

Extra Durability

Dual stainless steel condensing heat exchanger with down-fire pre-mix burner is designed to last and backed by the industry's most comprehensive 15-year warranty.1


Enhanced Safety

Exclusive Overheat Film Wrap feature is designed to shut down the system in the event that the heat exchanger overheats.

Saves Money & Energy

Rheem's most efficient gas water heater leads to big energy cost savings

Up to 36% in energy costs per year⁴



ENERGY EFFICIENT. ENVIRONMENTALLY FRIENDLY.

Shower, do the dishes, and wash the laundry all while improving air quality by reducing greenhouse gas NOx emissions⁵ up to 65% for a cleaner environment.

Uses up to 36%⁵ less energy than a 50-gallon tank to help minimize your impact on the environment.



NOT JUST BETTER, SMARTER.

Outdoor Conversion Kit Availab

Part number: RTGH-S

Built-in EcoNet® Wi-Fi (SR-Series) lets homeowners optimize Rheem® IKONIC® from their smart phone. Control temperature and recirculation modes and receive important information alerts like:

- Mobile alerts for notifications / maintenance reminders⁶
- Energy and water usage reports









FITS IN MORE PLACES & TIGHT SPACES

Install Where You Need To

Rheem® IKONIC® provides maximum install flexibility with its compact size and industry-best 1/2" side to side clearance¹

Use In More Regions

Rheem® IKONIC® is ready for more climates and landscapes with high altitude compatibility

Tank to Tankless Upgrades Made Easy

Longer vent runs, ability to use room air, ability to flex vent in existing B-vent and ability to run on a 1/2" gas line allow for a cleaner, faster and easier installation

Common Vent

Can common vent two tankless units for fewer wall penetrations making it easier to install and offering more flexible options



ROOM AIR INTAKE FOR

GREATER FLEXIBILITY

Rheem® IKONIC® can be installed either with direct vent (outside air) or non-direct vent (room air) intake. Room air intake allows maximum installation flexibility in an open area like a basement or garage, as well as in smaller spaces like a closet with full louvered door.

Room air volume must meet the National Fuel Gas Code, ANSI Z223.1 /NFPA 54. When minimum room air volume is not available, install direct venting. Consult with the product use and care manual for venting and air intake requirements.



The quick hang sliding bracket system is designed to make one-person installations safe and simple. Just mount the nanging bracket to the wall, slide the unit on to align it and secure at top and bottom.





Select from 3 settings on the SR-Series:

- Timer Based (Performance or Energy Saver)
- Custom Schedule (operates in Performance mode during select times)
- On-demand



HELP YOUR CUSTOMERS START SAVING TODAY

Learn more at **Rheem.com/Ikonic** or ask your local distributor



Rheem® IKONIC® Specifications

Rheem Model Number		RTGH-S84i RTGH-SR84i	RTGH-S10i RTGH-SR10i	RTGH-S11i RTGH-SR11i
Gas Input Rate	MAX	157,000 BTU/h	180,000 BTU/h	199,900 BTU/h
	MIN	11,000 BTU/h	11,000 BTU/h	11,000 BTU/h
Uniform Energy Factor (UEF)		0.96		
Gallons Per Minute (GPM)	MAX (35°F)	8.4	10.1	11.2
	45°F Rise	6.9	7.9	8.8
	67°F Rise	4.6	5.3	5.9
Number of Bathrooms ⁷		###	₩₩₽₽	***
Temp. Range		85°F - 140°F		
Temp. Setting from Factory		120°F		
Installation Type		Indoor (Outdoor Conversion Kit sold separately: RTGH-SX)		
Fuel Type		Compatible with Natural Gas and LP (ships NG with LP conversion kit included)		
Heat Exchanger Material		Primary: Stainless Steel - Secondary: Stainless Steel		
Minimum Activation Flow		0.4 GPM		
Minimum Continuous Flow		0.26 GPM		
Maximum Altitude		10,200 ft.		
Ultra Low NOx		Yes (SCAQMD compliant)		
Warranty		15 Year Heat Exchanger 5-Year Parts 1-Year Labor		

CONTACT US

Customer Service, Warranty and Parts:800.621.5622

Technical Service: 800.HEATER3 (800.432.8373)

EcoNet® Support: 800.255.2388

Plumber Support Group: 866.339.2388



Based on comparison of Rheem® IKONIC® S/SR models against similar models from leading tankless competitors. Based on continuous built-in recirculation pump (SR-Series only, S-Series compatible with external pump accessory) compared to average water loss of residential water piping. Please refer to the Use & Care Manual for additional details and instructions. Based on comparison of Rheem® IKONIC® S/SR models against standard residential 50-gallon tank type model with like fuel type, Savings for Liquid Propane models may be higher. Based on reduction in energy usage comparison of Rheem® IKONIC® S/SR models against standard residential atmospheric 50-gallon tank type model with like fuel type, not to exceed 75,000 BTU. Wi-Fi broadband internet connection required. Download the EcoNet® App from the App Store® or Google Play® to set up your EcoNet Smart Thermostat. Receipt of notifications depend on home Wi-Fi set up. Amazon, Alexa and all related logos are trademarks of Amazon.com, Inc. or its affiliates. Based on simultaneous showers using 2.5 GPM flow rate pre-mixed with cold water line. Flow rates vary depending on temperature of incoming cold water and water heater set temperature. Refer to flow rate curves for accurate sizing.